

SCREEN PIXEL WIDTH

THE AUTHORITY REPORT



3.5%

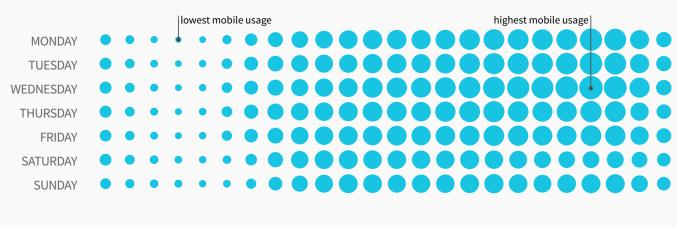
320 × 568

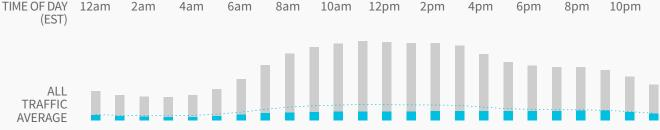
later model

iPhones

2:3

TRAFFIC VOLUME FROM MOBILE DEVICES (Sep. 29 - Nov. 9, 2013)





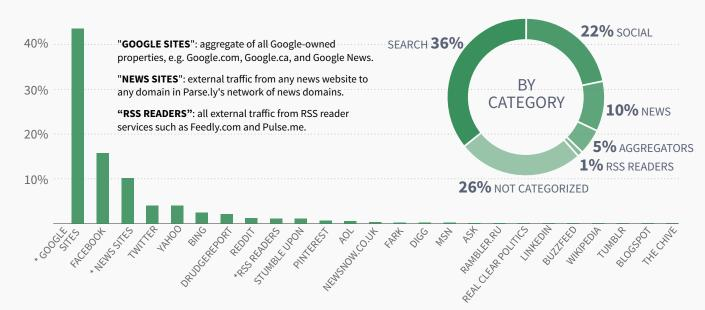
When are people using mobile devices?



Similar to overall traffic, traffic from mobile devices ebbs on nights and weekends. However, mobile traffic diminishes to 10% of overall traffic midday and increases to around 20% in the evenings.

relative amount of traffic from mobile devices

THE AUTHORITY REPORT: TOP 25 TRAFFIC SOURCES (Oct. 1 – Oct. 31, 2013)



Read more about the data behind this Authority Report: <u>http://parsely.com/authority/2013/12</u>

Notable referrers that have moved down in rank: *News Sites, Yahoo, Pinterest, and MSN.

Notable referrers that have moved up in rank: Facebook, Twitter, Bing, and Drudge Report.

New on top-25 list: StumbleUpon (content discovery service), NewsNow.co.uk (European aggregator), Rambler.ru (Russian search engine).

Note: The calculation for percentage of traffic has been revised since the last Authority Report traffic sources graph to be more accurate.



follow us on twitter @parsely